





MESSAGE

Dear Parents,

Vacations are not only meant to explore the world outside but also is an opportunity to rediscover ourselves while we stay at home. So, embark on a journey of fun and adventure by reading books, exercising, meditating, dancing and channelizing your energy in a positive manner. The Summer Vacation has begun.

To keep our students engaged in fun-based learning activities we have compiled a set of activities for the \Summer Vacation. You may have to help your child to complete the home-work. Kindly make sure that your child submits the home work to their respective class teacher/subject teachers as per the submission dates suggested.

Principal

Er. Naeem Ahamad,

B. Tech. (IT), PG-DAC(Puna), M.Sc. (Maths), B. Ed., UPTET, CTET

N. M. Higher Secondary School,

Rajeev Garden, Loni, GZB. 201102

******************** **ベゲゲゲゲゲゲゲゲゲゲゲゲゲゲゲゲゲゲゲゲゲゲゲゲ COMPUTER** Note: Make A4 size coloured paper files for homework, make diagrams, and paste pictures also. Make colourful front page also. 1. Write short note on smart watch. ♦ Introduction of smart watch. Who invented smart watch? What is the name of first smart watch? Collect few pictures of smart watch and paste them. ♦ Uses of smart watch. 2. Write a note on any one of them "Generation of computers. (Paste their pictures also) ♦ Ist Generation of Computer ♦ IInd Generation of Computer ♦ IIIrd Generation of Computer ♦ IVth Generation of Computer ♦ Vth Generation of Computer 3. Make a project file on "Early Computers" ♦ Select any one Computer; Write its name in Bold Letter. Write any 5 lines about that computer. Write advantages and disadvantages of that computer. ♦ What language used by that computer? Write its name. ♦ Paste its some pictures. 4) Make a project file on India's First Super Computer. Give title 'India First Super Computer' ♦ Write its name with Bold and Coloured letters. ♦ Paste its Picture ▼ Who invented India's First Super Computer? Write the name of inventor and paste their picture also Write five lines about India's first super computer. ******************

for input devices, O for output devices and S for storage devices in the circle beside each picture: (Conceptual Learning)



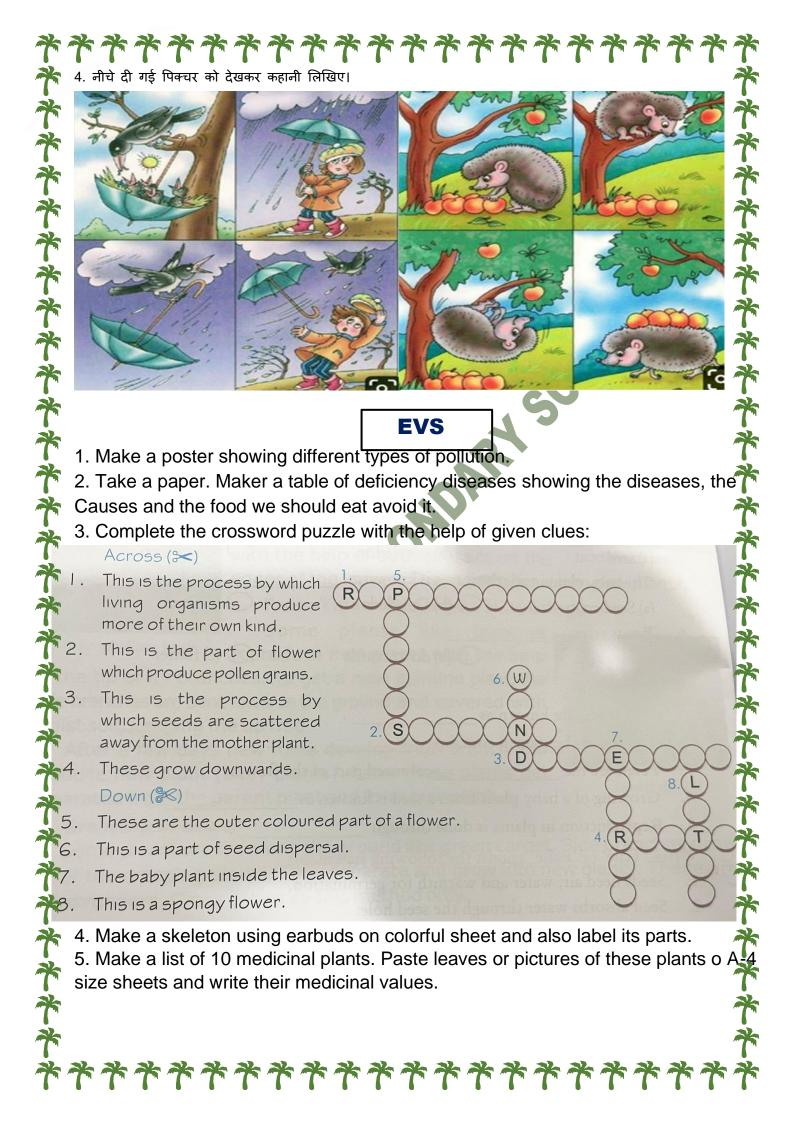
हिंदी

1. वृक्ष के महत्व पर एक निबंध लिखिए

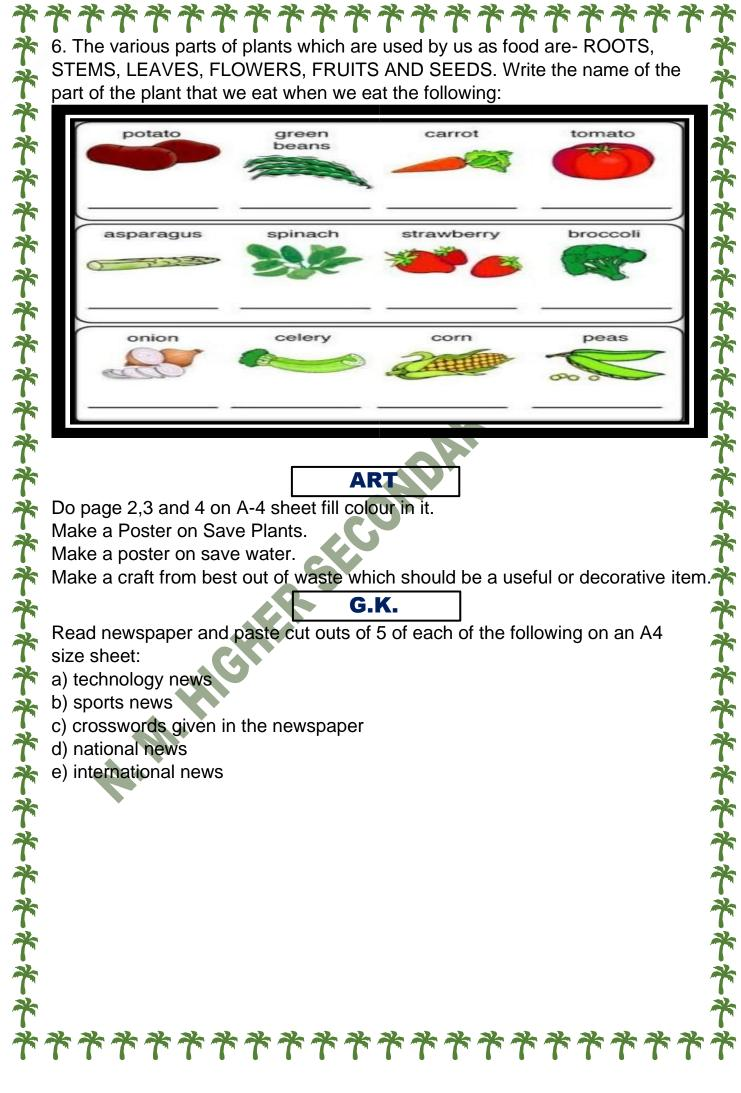
千千千千千千千千千千千千千

- 2. पृथ्वी के सात अजूबे के चित्र चिपकाकर उनके बारे में कम से कम 5-5 तथ्य लिखिए।
- 3. अपने पालतू जानवर के बारे में कम से कम 10 लाईनें लिखिए।

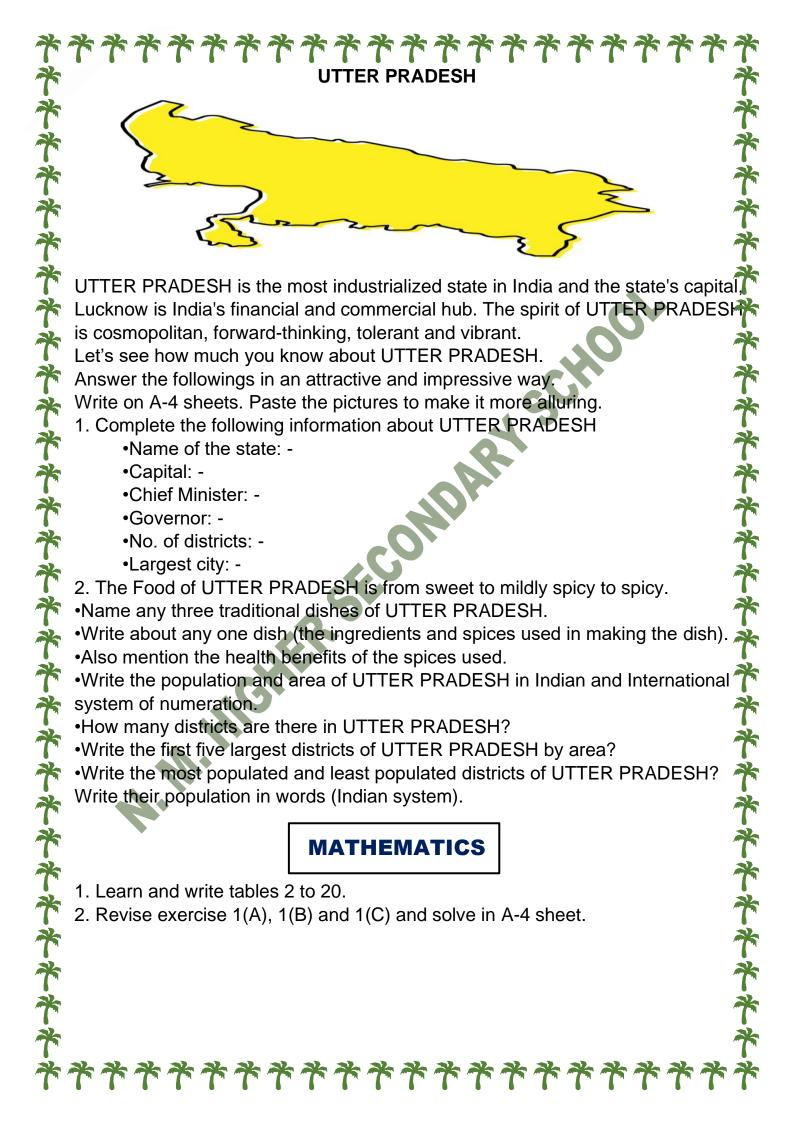
	म	ल	या	ल	म	व	पं	जा	बी	
	रा	ट	ल	की	ता	हिं	रो	स	गु	4
ते गई वर्ग पा वि गई वर्ग पा	ਰੀ	सा	सं	था	ली	दी	म	रे	रु	-
	नू	ती	रो	म	न	की	न	ह	मु	
	फा	का	क	न	ड़	ग	ग	र	खी	
	र	शी	ता	त	मि	ल	प	या	घ	
	सी	वा	Ч	गु	ज	रा	ती	ण	नी	
Town Street, or	म	सं	स्कृ	त	ह	रा	न	वी	उ	3.770.3
	ल	ते	लु	गु	स	ली	ध	Ч	र्दू	1
	मू	लू	सी	अं	ग्रे	जी	पी	टो	स	
	दे	व	ना	ग	री	म	ग	रे	शा	

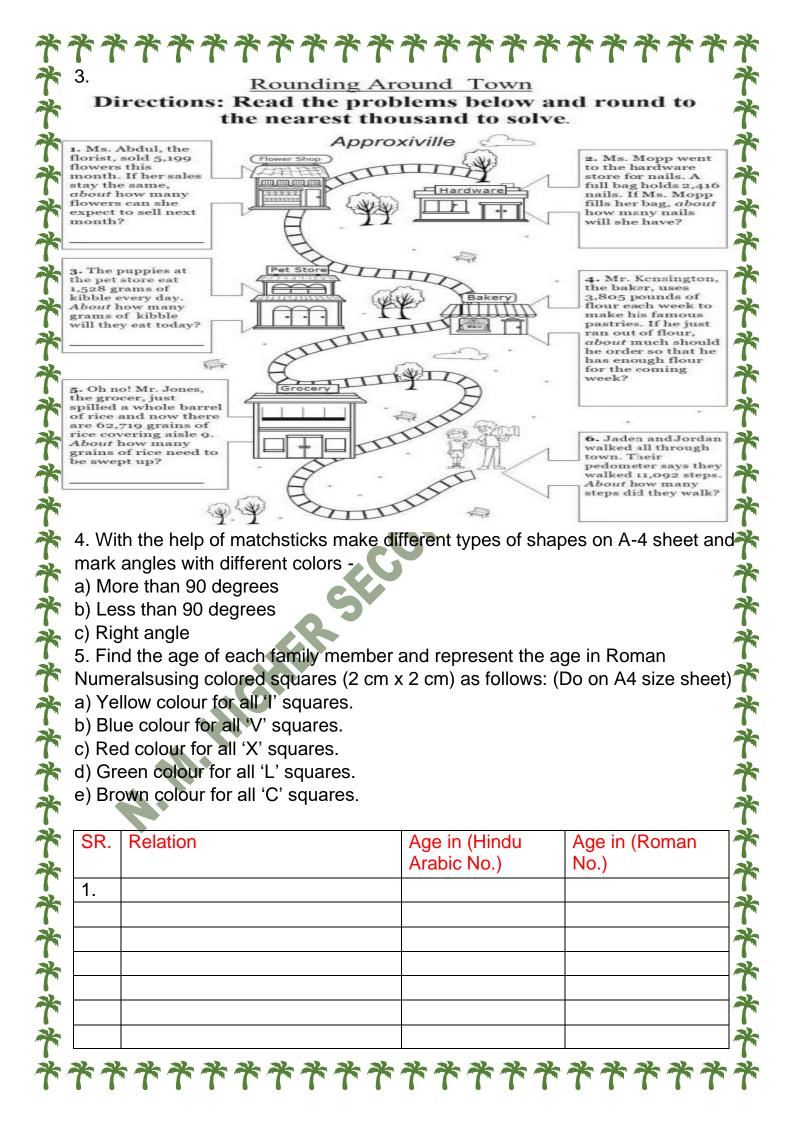


6. The various parts of plants which are used by us as food are-ROOTS,



千千千千千千千千千千千千





キャナナナナナナナナナナナナナナナナナナナ

6. The speed of some animals are given below:(Do on A4 size sheet)

ANIMAL	SPEED OF ANIMAL
DEER	55 KM IN 1 HOUR
ZEBRA	45 KM IN 1 HOUR
LION	71 KM IN 1 HOUR
СНЕЕТАН	100 KM IN 1 HOUR
ELEPHANT	15 KM IN 1 HOUR
GIRAFFE	25 KM IN 1 HOUR

Fill in the blank	KS:
-------------------	-----

- a) The slowest animal is the ______.
- b) The fastest animal is the _____.
- c) A _____ can cover 220 km in 4 hours
- d) A giraffe can travel a distance of _____ km in 9 hours.
- e) A zebra reached a water point in 3 hours. An elephant needed to cover a distance of _____ km to reach the water point.


It took the elephant _____ hours to reach.

7.

Profit or Loss

Amit's mother asked him to purchase sweets. She gives him the list of sweets needed. Help him to calculate the bill.





ドキキキキキキキキキキキキキキキキキ

******************** Let's be a Helping Hand 1: -This summer let's help the birds/animals by giving them food and water. Place two bowls, one for water and the other for food. Mark your observations. After few days you will notice that the birds and animals eagerly waiting for you and you too will feel very happy. 2: -Value Based 1)Greet the person who visits your house by saying Namaste/Assalamwalekum, 1 Hello, etc. 2)Help your parents by doing small things like watering the plants, cleaning your bookshelf, keeping the things in proper places, etc. 3) Listen to your elders and obey them.